Postharvest Application of Chitosan and Low Temperature Storage Affect Respiration Rate and Quality of Plum Fruits

E. Bal¹

ABSTRACT

Application of edible coating as a way of prolonging the shelf-life of perishable fruits and vegetables is promising. Two plum cultivars (Stanley and Giant) were treated with 1% Chitosan and then stored at 0-1°C and relative humidity of 90±5% for 40 days. Changes in weight loss, respiration rate, fruit firmness, soluble solid content, titrable acidity, pH, ascorbic acid as well as decay rate were periodically recorded. The results indicated that Chitosan coating was effective in reducing weight loss, respiration rate as well as decay rate. A parallel trend in weight loss and decay rate was observed for both cultivars. Comparing the two cultivars, 'Giant' exhibited higher weight loss and respiration rate. Weight loss was mitigated through Chitosan application due to its positive effect in reducing respiration. In addition, Chitosan coating resulted in the retainment of a higher content of titrable acid, pH as well as firmness in either cultivar. However, total soluble solids and ascorbic acid contents were not significantly affected by the coating. The results finally indicated that Chitosan treatment is an effective strategy for maintaining organoleptic characteristics and as well for the prolonging of postharvest life in plums.

Keywords: Chitosan, Cold storage, Plum fruits, Respiration rate, Quality.

INTRODUCTION

Plums (Prunus domestica L.) are highly perishable and undergo fast ripening following their harvest. Depending on the cultivar, plums may have a commercial life of 2–6 weeks even when stored at 0°C (Abdi et al., 1997). Storage at low temperature delayed effectively fruit ripening and extended postharvest life of plums, but the beneficial effects may be limited by the development of chilling injuryassociated disorders, including browning, flesh translucency, and/or reddening (Crisosto et al., 2004; Manganaris et al., 2007). The consequences of these changes are an acceleration of quality loss and a reduction in consumer acceptability. Thus, there is a need for either retarding or inhibition of the physico-chemical changes occurring and an improvement of fruit storability.

Considerable economic losses to harvested fruits are brought about through postharvest fungal decay during transportation and storage, which can be significantly controlled by application of synthetic fungicides. However, considering public concern over pesticide residues in food and across the environment, there is a dire need for safer alternatives for the control of postharvest decay to substitute synthetic fungicides (Zhang *et al.*, 2011).

The application of edible coatings is one of the most innovative methods to extend the commercial shelf-life of fruits and vegetables by acting as a gas barrier and having a similar effect as the storage under modified atmosphere. Edible coatings on fresh fruit can provide an alternative to modified atmospheric storage by reducing quality changes and slowing down of quantity losses through modification and control of the internal

¹ Department of Horticulture, Agricultural Faculty, Namik Kemal University, Tekirdag, Turkey. e-mail: ebal@nku.edu.tr

__Ral



atmosphere of the individual fruits (Turhan, 2009).

Such different kinds of coatings as proteins, polysaccharides, lipids composed films are employed (Ghasemnezhad et al., 2008). These coatings show promise as environmentally friendly quarantine treatments and can be placed on fruit surfaces through different ways like dipping and spraying. Edible coating consists of a thin layer of protective that is applied to the skin surface of the fruit which is later consumed together with the fruit flesh.

Chitosan is a naturally-occurring compound that enjoys the potential in agriculture as regards its controlling plant diseases. This molecule was shown to display toxicity, inhibiting fungal growth and development (Hadrami et al., 2010; Zhang et al., 2011). Moreover, Chitosan is a polysaccharide produced through Chitin deacetylation that can be used to form an edible semipermeable film on the outside surface of the fruits to extend storage life and reduce some several forms of decay caused by fungi during storage (Bautista-Banos et al., 2006). The effectiveness of Chitosan coating in preserving the quality of fruits may vary depending on the features of coating, fruit species, fruit maturity as well as storage conditions. It has been used to maintain the quality at postharvest of such fruits as peach (Li and Yu, 2000), longan fruit (Jiang and Li, 2001), strawberries (Hernandez-Munoz et al., 2006; Hernandez-Munoz et al., 2008), citrus (Chien et al., 2007), grape (Ardakani et al., 2009), apricot (Ghasemnezhad et al., 2010), papaya (Ali et al., 2011), sweet cherry (Chailoo and Asghari, 2011), apple (Shao et al., 2012), and guava (Hong et al., 2012). Chitosan has also been reported to be more effective in delaying weight loss than starch and cellulose derivatives (Kittur et al., 2001; Ribeiro et al., 2007).

Eum *et al.* (2009) reported that coating plum fruit (*cv.* Sapphire) with Versasheen (carbohydrate along with sorbitol) during storage at 20°C was effective in delaying the

increase in pH and loss of weight, firmness, as well as titratable acidity. Zhao *et al.* (2009) tested the effect of Chitosan coating on quality of 'Dashi Early' plums stored at 25°C. The results of the studies have indicated that coated samples benefited from a better quality than the untreated fruits. However, little has been reported on the effects of Chitosan coating on quality, in the case of plums during their cold storage. The objective of this work was to evaluate the effect of Chitosan coating on respiration rate and quality characteristics of plum fruit during its cold storage.

MATERIALS AND METHODS

Materials

'Stanley' and 'Giant' plums (*Prunus domestica* L.) were harvested at optimum commercial maturity from an orchard located in Tekirdag (Turkey) (lat. 40° 59' N, long. 27° 29' E). The samples were handled carefully after harvest and promptly taken to the laboratory. The fruit samples were selected for uniformity of size, free from diseases and defects.

Chitosan Coating Application

Coating solution was prepared dissolving 1% Chitosan (Sigma Chemical Co.) in a 0.5% glacial acetic acid and distilled water. The pH value of the Chitosan solution was then adjusted to 5.6 using 0.1M NaOH. An acid solution containing no Chitosan and of pH 5.6, was used as control. Chitosan coating treatment as well as control contained 0.5% Tween-80 to improve the wetting properties of the solutions (Zhao et al., 2009). The fruits were all dipped in the solution for one minute, then allowed to dry for 2 hours at 25°C (Ghasemnezhad et al., 2010). For both cultivars, the treated as well control fruits were placed polypropylene baskets (2 kg) and stored at



0-1°C environment of 90 ±5% relative humidity for 40 days.

Quality Analysis

During the storage period, such various chemical and physical analyses as weight loss (%), respiration rate (mg kg⁻¹ h⁻¹), fruit firmness (kg), total soluble solids (TSS) content (%), titratable acidity (as malic acid. TA) (%), pH, ascorbic acid (mg 100 g⁻¹) and decay rate (%) were performed within 10day intervals. The respiratory rate, expressed in mg kg⁻¹ h⁻¹ (Demirdoven and Batu, 2004), was determined by incubating one kilogram fruit of known mass and volume in 7,000 ml hermetic genbox jar for 1 hour and then, determining the CO₂ concentration in the flask by means of a Systech Gaspace advance GS3L gas analyzer. The method of 2,6-dichloroindophenol titrimetry employed to determine the ascorbic acid content of the pressed fruit extracted juice (Cemeroglu, 2007).

Statistical Analysis

The experiment was of a completely randomized factorial design of four

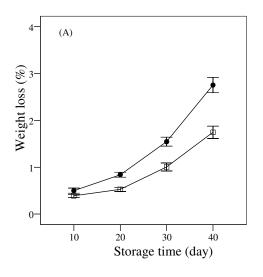
plot. Analysis of Variance (ANOVA) was the means for analyzing the difference between means and while LSD test being applied for mean separation at P< 0.05. All the analyses were carried out through SPSS and MSTAT-C as statistical software. Results are reflected as the mean±SE.

replications with one kilogram of fruit per

RESULTS AND DISCUSSION

Weight Loss

Water loss usually occurs from the vapor phase in fresh horticultural crops. Chitosan coatings act as barriers, thereby restricting water transfer and protecting fruit skin from mechanical injuries, as well as sealing small wounds and thus delaying dehydration (Hernandez-Munoz *et al.*, 2006). In the present study, Chitosan coating also helped retain moisture and weight loss of fruits increased during storage period which was significantly higher in control than coated fruits for both cultivars (Figure 1). After 40 days past, and for in *cv*. Stanley, the highest weight loss was determined in control fruits (2.75%), while the least observed in coated



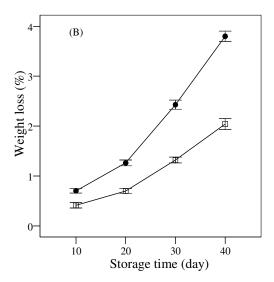


Figure 1. Changes in weight loss of plum fruits coated with Chitosan during cold storage. (A) cv. Stanley, (B) cv. Giant; (\bullet) Control, (\square) Chitosan.



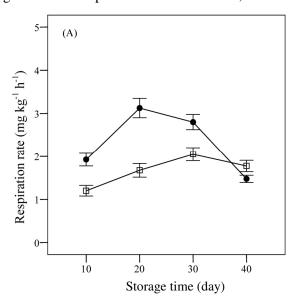


fruits (1.74%). Similarly, in cv. Giant, the highest weight loss was determined for control fruits (3.8%) while the least being observed in coated fruits (2.04%). The reduction in weight loss in Chitosan treated fruits may be due to the formation of a high relative humidity atmosphere around fruits which reduce the water vapor transmission and therefore respiration rates. In agreement with the results, previous studies showed that wax coating could reduce the rate of water loss, depending upon coating type and fruit variety (El-Badawy and El-Salhy, 2011; Hong et al., 2012; Jiang et al., 2012). Studies also carried out by Hernandez-Munoz et al. (2008), on strawberries coated with Chitosan, showed that at the end of storage, untreated fruits showed 28.7% loss in weight, whereas the weight losses for samples coated with 1 and 1.5% Chitosan were 19.6 and 14.2%, respectively.

Respiration Rate

Fruits and vegetables are living commodities and their rate of respiration is of key importance to maintenance of quality. It has been commonly observed that the greater the respiration rate of a fruit, the

shorter the postharvest life (Aked, 2002). Several researchers have demonstrated that fruit with surface covering were reduced in respiration rate (Hernandez-Munoz et al., 2008; Eum et al., 2009; Ali et al., 2011; Shao et al., 2012). In the present study, Chitosan treated fruit exhibited significantly lower respiration rate than control during the storage period in both cultivars. However, 'Stanley' showed a lower respiration rate than 'Giant'. The effects of the Chitosan coating on the respiration rates of the plums are shown in Figure 2. The respiration rates showed a typical climacteric pattern during ripening, similar to that described by various authors (Luo et al., 2009; Singh et al., 2009). The climacteric peak of the control was observed on the 20th day of storage while the Chitosan treated fruit had a delayed climacteric peak on the 30th day of storage for both cultivars. The results obtained were similar to those by Chen and Zhu (2011) who observed that after reaching the peak value, the respiration rates began to decrease in plum fruits until the end of storage. It was observed that after 30 days of storage, the control fruits spoiled rapidly, and correspondingly, the respiration rate decreased fast in both cultivars. Zhao et



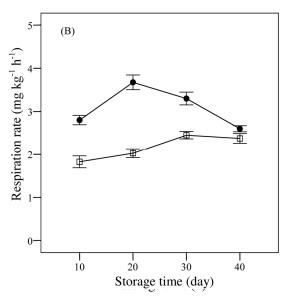


Figure 2. Changes in respiration rate of plum fruits coated with Chitosan during cold storage. (A) cv. Stanley, (B) cv. Giant; (\bullet) Control, (\Box) Chitosan.



al. (2009) also reported that plums coated with Chitosan decreased in the peak of respiration rate as compared with control in the course of storage at 25°C.

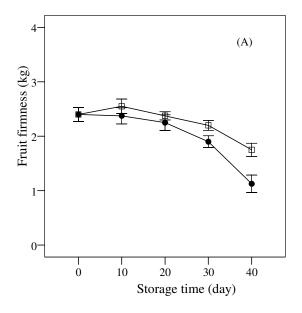
Fruit Firmness

Fruit texture is often the first of many quality attributes judged by the consumer and excessive softening is a major factor limiting plum shelf life. The changes in the fruit firmness in plums are depicted in Figure 3. There were statistically significant differences observed in fruit firmness between Chitosan coated fruits and the control ones in both cultivars. Chitosan coating provides beneficial effects on flesh firmness. It is thought that due to coating there occurred reduction in cell wall degradation which in turn maintained cell turgidity and the protected structure of cell wall. At harvest, 'Giant' plums were firmer (3.5 kg) than 'Stanley' plums (2.4 kg) and firmness loss from harvest to the end of cold storage was more in Giant cultivar (1.7 kg) as compared with Stanley (2.1 kg). At the end of the storage period, and for both cultivars the coated fruits were firmer than

the control ones. This could be explained by the Chitosan's reducing of the respiration phenomenon and quick ripening. Several reports indicate that the loss of firmness in such Chitosan-treated fruits as strawberries, peaches, grape, apple and others was delayed during the storage period and while various reports also indicating that the treated fruit come out firmer at the end of the storage period (Li and Yu, 2000; Hernandez-Munoz *et al.*, 2006; Ardakani *et al.*, 2010; Shao *et al.*, 2012).

Total Soluble Solids

The effects of Chitosan coating treatment on the pattern of TSS changes in plum fruits during cold storage for Stanley and Giant varieties are shown in Figure 4. as whole, there was gradual increase observed in TSS during cold storage. Significant differences in changes between Chitosan coated and control were observed in 'Stanley' but not for 'Giant' plums. After 40 days, and for *cv*. Stanley, the highest TSS content was determined in control fruits (16.3%) while the least observed in coated ones (16.1%). On the other hand, in *cv*. Giant, the highest



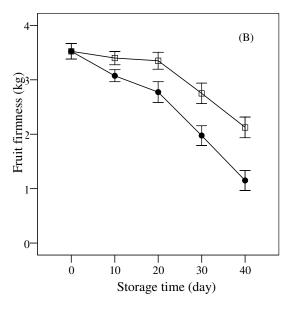


Figure 3. Changes in fruit firmness of plum fruits coated with Chitosan during cold storage. (A) cv. Stanley, (B) cv. Giant; (\bullet) Control, (\square) Chitosan

(B)

40



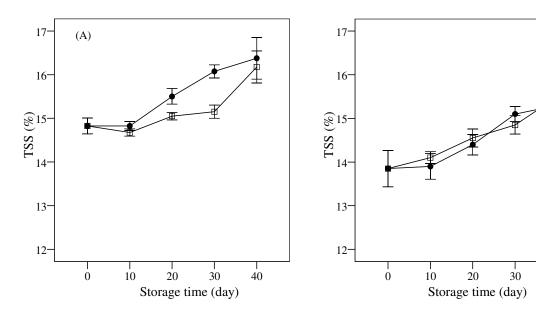


Figure 4. Changes in TSS of plum fruits coated with Chitosan during cold storage (A) *cv*. Stanley, (B) *cv*. Giant; (●) Control, (□) Chitosan.

TSS content was determined in coated fruits (15.5%) while the least in control ones (15.3%). Similar TSS increases have also been reported on plum storage in the literature (Bal and Celik, 2008; Eski and Erkan, 2008). Bautista-Banos et al. (2006) reported that after storage, TSS of Chitosan coated fruits differed according to the kind of fruit. Lower TSS than in control fruits were reported for mangoes and bananas coated with Chitosan while higher values reported for treated peaches (Du et al., 1997; Kittur et al., 2001; Srinivasa et al., 2002). However, other studies reported that TSS of Chitosan-dipped papayas and apricots were the same as those in the untreated fruits (Bautista-Banos et al., 2003; Ghasemnezhad et al., 2010).

Titratable Acidity

Figure 5 shows that Chitosan coatings significantly reduced the loss in TA content of plum fruit during storage in both cultivars. TA contents at harvest were 0.73 and 1.04% in cv. Stanley and cv. Giant, respectively, which gradually decreased

throughout the storage period. At the end of the storage, in cv. Stanley the highest TA loss was determined in control fruits (0.65%) while the least TA was observed in coated ones (0.79%). Similarly, in cv. Giant the highest TA loss was determined in control fruits (0.51%) while the least observed in coated fruits (0.60%). This result is consistent with reports by Ghasemnezhad et al. (2010) and Ali et al. (2011) who reported that TA of Chitosan coated apricot and papaya kept under cold storage decreased with time but to a lesser extent than that of uncoated fruits. Han et al. (2004) also reported that in raspberry and strawberry, the Chitosan coatings slowed down the changes in titrable acidity, effectively delaying fruit ripening. It suggests that faster reduction in titratable acidity gave rise to a faster senescence (Hong et al., 2012).

pН

The pH of plum gradually increased during cold storage (Figure 6). In 'Giant' plums there were significant differences



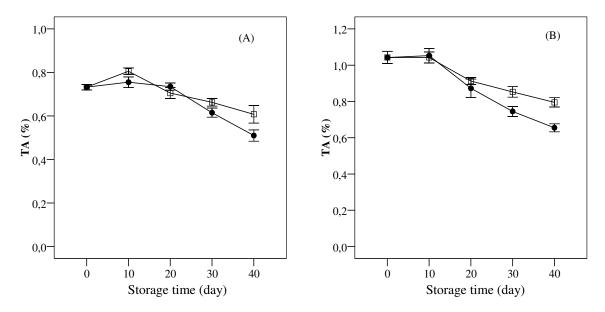
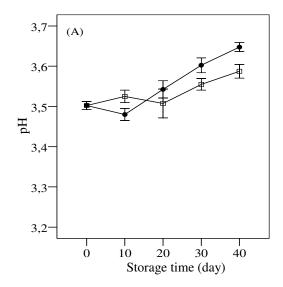


Figure 5. Changes in TA of plum fruits coated with Chitosan during cold storage. (A) cv. Stanley, (B) cv. Giant; (\bullet) Control, (\square) Chitosan.

between Chitosan treated and control fruits, but not in 'Stanley' cultivar of plums. For both cultivars, pH increase from harvest to the end of cold storage was more in control fruits as compared with Chitosan coated fruits. At the beginning of storage, pH of plums was 3.50 in cv. Stanley and 3.34 for cv. Giant. At the end of storage, the minimum pH rise occurred in coated fruits for both cultivars (3.58 and 3.53). The change in pH is associated with a number

of reasons. Throughout the present study, pH increase might have been resulted from a decrease in titrable acid content in fruits and while the higher levels of titratable acidity in coated fruits may have been due to protective O₂ barrier or reduction of O₂ supply to the internal fruit surface inhibiting respiration rate (Jiang and Li, 2001). Similar results of the effect of Chitosan on pH values have been reported in apricots (Ghasemnezhad *et al.*,



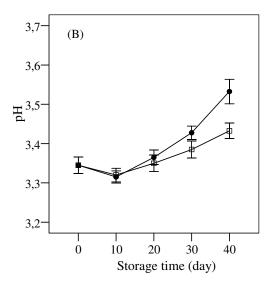


Figure 6. Changes in pH of plum fruits coated with Chitosan during cold storage. (A) cv. Stanley, (B) cv. Giant; (\bullet) Control, (\Box) Chitosan.





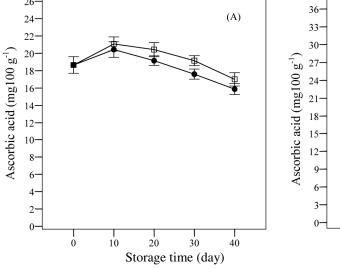
2010) and on apples (Shao et al., 2012).

Ascorbic Acid

Ascorbic acid is sensitive to destruction when fruits are subjected to adverse postharvest handling and storage conditions (Lee and Kader, 2000). Stone fruit varieties vary widely in vitamin C content. In the study, ascorbic acid content of Stanley and Giant plum fruits gradually decreased during storage, and this reduction was effectively slowed down through Chitosan coating (Figure 7). Although the content of ascorbic acid in coated fruit (17 mg 100 g⁻¹, 26.2 mg 100 g⁻¹) was higher than that in control (15.8 mg 100 g⁻¹, 23.3 mg 100 g⁻¹) for both cultivars and at the end of the storage, no statistically significant differences were observed in changes of the acid between Chitosan coated and control treatments in either cultivars. Ascorbic acid loss from harvest to the end of storage was more in Giant cultivar as compared with Stanley. The reduction of ascorbic acid loss in coated plums could be due to the low oxygen penetrability of the Chitosan coating, which caused a lowering of the activity of the enzymes and prevented the oxidation of ascorbic acid. Because, keeping oxygen away from fruits delays the deteriorative oxidation reaction of vitamin C. Several studies have on the contrary reported that the content of this vitamin in the coating treated fruits gradually decreased during the storage period and was lower than that in the untreated ones (Srinivasa *et al.*, 2002; Chien *et al.*, 2007; Sun *et al.*, 2010; Ali *et al.*, 2011; El-Badawy and El-Salhy, 2011; Hong *et al.*, 2012).

Decay Rate

Coatings and films can slow deteriorative changes in coated products by reducing desiccation. Previous studies have indicated that Chitin and Chitosan could effectively inhibit postharvest diseases of fruits by direct inhibition of spore germination, germ tube elongation and mycelial growth of phytopathogens as well indirect inducement of defense-related enzymes (Zhang et al., 2011). Throughout the present study, the changes in decay rate occurred more slowly in Chitosan treatment than in control for both cultivars and Chitosan treatment tended to maintain significantly lower rates of decay than control during storage period (Figure 8). As for cv. Stanley, decayed fruits



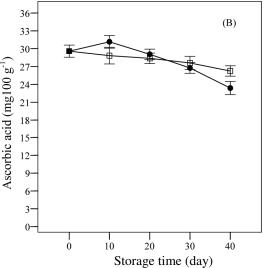


Figure 7. Changes in Ascorbic acid of plum fruits coated with $(mg\ 100\ g^{-1})$ during cold storage. (A) cv. Stanley, (B) cv. Giant; (\bullet) Control, (\Box) Chitosan.



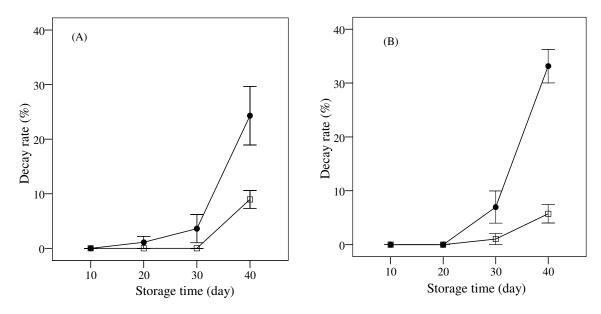


Figure 8. Changes in decay rate of plum fruits coated with Chitosan during cold storage. (A) cv. Stanley, (B) cv. Giant; (\bullet) Control, (\square) Chitosan.

were observed in control after 10 days past, while in Chitosan coated fruits it happened after 30 days of storage. In cv. Giant, decayed fruits were observed in both control and Chitosan coated fruits after 20 days past of storage. On the 40th day, the decay rates of control fruits were recorded 33.1% in cv. Giant and 24.3% in cv. Stanley, while the decay rate in Chitosan treated fruits were 5.7% in cv. Giant and 8.9% for cv. Stanley. Previous similar experiments, applying Chitosan coatings revealed benefits from reduced decay in peach, strawberry, litchi and sweet cherry (Li and Yu, 2000; Hernandez-Munoz et al., 2006; Hernandez-Munoz et al., 2008; Sun et al., 2010; Chailoo and Asghari, 2011). El-Ghaouth et al. (1991) suggested that Chitosan induces chitinase, a defense enzyme, which catalyzes the hydrolysis of Chitin, a common component of fungal cell walls (Hou et al., 1998), thus preventing the growth of fungi on the fruit. The results suggest that Chitosan coating is an effective way of preserving fruits and slowing down the oxidation process.

CONCLUSIONS

Chitosan treating of plum followed by storage at 0-1°C, 90±5% RH was found to be beneficial because it helped to extend the storage life without any considerable deterioration of the quality of the fruits in either cultivar. Fruit coating reduce respiration, and weight loss, so significantly retarding of the otherwise swift ripening process. Chitosan coating of plum fruits can provide an alternative to the modified atmospheric storage through a reduction in quality changes as well in and quantity losses through modification and control of the internal atmosphere of each individual fruits.

REFERENCES

- 1. Abdi, N., Holford, P. and McGlasson, W. B. 1997. Effects of Harvest Maturity on the Storage Life of Japanese-type Plums. *Aust. J. Exp. Agric.*, **37**: 391–397.
- 2. Aked, J. 2002. Maintaining the Postharvest Quality of Fresh Fruits and Vegetables. In:

-Bal



- "Fruit and Vegetable Processing: Improving Quality", (Ed.): Jongen, W.. Woodhead Publishing, Cambridge, PP. 119-149.
- 3. Ali, A., Muhammad, M. T. M., Sijam, K. and Sidduqui, Y. 2011. Effect of Chitosan Coatings on the Physicochemical Characteristics of Eksotika II Papaya (*Carica papaya L.*) Fruit during Cold Storage. *Food Chem.*, **124**: 620-626.
- Ardakani, M. D., Mostofi, Y. and Hedayatnejad, R. 2010. Study on the Effect of Chitosan in Preserving Some Qualitative Factors of Table Grape (Vitis vinifera). In 6th International Postharvest Symposium, April 8-12, 2009, Antalya, Turkey, PP. 821-824.
- 5. Bal, E. and Celik, S. 2008. Effects of Postharvest UV-C Treatments on *cv*. Giant Plum Quality and Cold Storage. *J. Agric. Sci.*, **14(2)**: 101-107.
- Bautista-Banos, S., Hernandez-Lopez, M., Bosquez-Molina, E. and Wilson, C. L. 2003. Effects of Chitosan and Plant Extracts on Growth of *Colletotrichum gloeosporioides*, Anthracnose Levels and Quality of Papaya Fruit. *Crop Prot.*, 22: 1087-1092.
- Bautista-Banos, S., Hernandez-Lauzardo, A. N., Velazquez-del Valle, M. G., Hernandez-Lopez, M., Ait Barka, E., Bosquez-Molina, E. and Wilson, C. L. 2006. Chitosan as Potential Natural Compounds to Control Pre and Postharvest Diseases of Horticultural Commodities. Crop Prot., 25: 108-118.
- 8. Cemeroglu, B. 2007. *Food Analysis*. Society of Food Technology Publications, Ankara, 535 PP.
- Chailoo, M. J. and Asghari, M. R. 2011. Hot Water and Chitosan Treatment for the Control of Postharvest Decay in Sweet Cherry (*Prunus avium L.*) cv. Napoleon. J. Stored Products Postharv. Res., 2(7): 135-138.
- Chen, Z. and Zhu, C. 2011. Combined Effects of Aqueous Chlorine Dioxide and Ultrasonic Treatments on Postharvest Storage Quality of Plum Fruit. *Postharv. Biol. Tec.*, 61:117-123.
- 11. Chien, P. J., Sheu, F. and Lin, H. R. 2007. Coating Citrus (*Murcott tangor*) Fruit with Low Molecular Weight Chitosan Increases Postharvest Quality and Shelf Life. *Food Chem.*, **100**: 1160–1164.
- 12. Crisosto, C. H., Garner, D., Crisosto, G. M. and Bowerman, E. 2004. Increasing 'Blackamber' Plum (*Prunus salicina*

- Lindell.) Consumer Acceptance. *Postharv. Biol. Technol.*, **34**: 237-244.
- 13. Demirdoven, A. and Batu, A. 2004. Respiration Rates of Some Important Fruits Grown in Tokat. *GTED*, **17**: 33-37.
- 14. Du, J. M., Gemma, H. and Iwahori, S. 1997. Effects of Chitosan Coating on the Storage of Peach, Japanese Pear, and Kiwifruit. *J. Jpn Soc. Hortic. Sci.*, **66**: 15-22.
- 15. El-Ghaouth, A., Arul, J., Ponnampalam, R. and Boulet, M. 1991. Chitosan Coating Effect on Storability and Quality of Fresh Strawberries. *J. Food Sci.* **56**:1618-1620.
- 16. Eski, H. and Erkan, M. 2008. Modified Atmosphere Storage of 'Black Beauty' Plums Grown in Antalya Ecology. IV. In Storage of Horticultural Products and Marketing Symposium, October 8-11, 2008. Antalya, Turkey, PP. 362-371.
- 17. El-Badawy, H. E. M. and El-Sally, F. T. A. 2011. Physical and Chemical of Canino Apricot Fruits during Cold Storage as Influenced by Some Postharvest Treatment. *Aust. J. Basic Appl. Sci.*, **5(9)**: 537-548.
- Eum, H. L., Hwang, D. K., Linke, M., Lee, S. K. and Zude, M. 2009. Influence of Edible Coating on Quality of Plum (*Prunus salicina* Lindl. cv. Sapphire). Eur. Food Res. Technol., 229: 427-434.
- 19. Ghasemzadeh, R., Karbassi, A. and Ghoddousi, H. B. 2008. Application of Edible Coating for Improvement of Quality and Shelf-life of Raisins. *World Appl. Sci J.*, **3**(1): 82-87.
- Ghasemnezhad, M., Shiri, M. M. A. and Sanavi, M. 2010. Effect of Chitosan Coatings on Some Quality Indices of Apricot (*Prunus armeniaca*, L.) during Cold Storage. Caspian J. Env. Sci., 8(1): 25-33.
- 21. Hadrami, A. E., Adam, L. R., Hadrami, I. E. and Daayf, F. 2010. Chitosan in Plant Protection. *Mar. Drugs*, **8**: 968-987.
- 22. Han, C., Zhao, Y., Leonard, S. W. and Traber, M. G. 2004. Edible Coatings to Improve Storability and Enhance Nutritional Value of Fresh and Frozen Strawberries (Fragaria ananassa) and Raspberries (Rubus idaeus). Postharv. Biol. Tec., 33: 67-78.
- Hernandez-Munoz, P., Almenar, E., Ocio, M. J. and Gavara, R. 2006. Effect of Calcium Dips and Chitosan Coatings on Postharvest Life of Strawberries (*Fragaria ananassa*). *Postharv. Biol. Tec.*, 39: 247-253.



- 24. Hernandez-Munoz, P., Almenar, E., Del Valle, V., Velez, D. and Gavara, R. 2008. Effect of Chitosan Coating Combined with Postharvest Calcium Treatment on Strawberry (*Fragaria ananassa*) Quality during Refrigerated Storage. *Food Chem.*, 110(2): 428-435.
- Hong, K., Xie, J., Zhang, L., Sun, D. and Gong, D. 2012. Effects of Chitosan Coating on Postharvestlife and Quality of Guava (*Psidium guajava* L.) Fruit during Cold Storage. Scientia Hort., 144: 172-178.
- Hou, W. C., Chen, Y. C. and Lin, Y. H. 1998. Chitinase Activity of Sweet Potato (*Ipomoea batatas* L. Lam var. Tainong 57). Bot. Bull. Acad. Sinica, 39: 93-97.
- 27. Jiang, Y. and Li, Y. 2001. Effects of Chitosan Coating on Postharvest Life and Quality of Longan Fruit. *Food Chem.*, **73**: 139-143.
- 28. Jiang, T. J., Feng, L. F. and Li, J. R. 2012. Changes in Microbial and Postharvest Quality of Shiitake Mushroom (*Lentinus edodes*) Treated with Chitosan–glucose Complex Coating under Cold Storage. *Food Chem.* 131: 780-786.
- 29. Kittur, F. S., Saroja, N. H. and Tharanathan, R. N. 2001. Polysaccharide-based Composite Coating Formulations for Shelf-life Extension of Fresh Banana and Mango. *Eur. Food Res. Technol.*, **213**: 306-311.
- 30. Lee, S. K. and Kader, A. A. 2000. Preharvest and Postharvest Factors Influencing Vitamin C Content of Horticultural Crops. *Postharv. Biol. Tec.*, **20**: 207-220.
- 31. Li, H. and Yu, T. 2000. Effect of Chitosan on Incidence of Brown Rot, Quality and Physiological Attributes of Postharvest Peach Fruit. *J. Sci. Food Agric.*, **81**: 269-274.
- 32. Luo, Z., Xie, J., Xu, T. and Zhang, L. 2009. Delay Ripening of 'Qingnai' Plum (*Prunus salicina* (Lindl.) with 1-methylcyclopropene. *Plant Sci.*, **177**: 705-709.
- Manganaris, G. A., Vicente, A. R., Crisosto,
 C. H. and Labavitch, J. M. 2007. Effect of
 Dips in a 1-methylcyclopropene-generating

- Solution of 'Harrow Sun' Plums Stored under Different Temperature Regimes. *J. Agric. Food Chem.*, **55**: 7015-7020.
- 34. Ribeiro, C., Vicente, A. A., Teixeira, J. A. and Miranda, C. 2007. Optimization of Edible Coating Composition to Retard Strawberry Fruit Senescence. *Postharv. Biol. Tec.*, **44**: 63-70.
- 35. Shao, X. F., Tu, K., Tu, S. and Tu, J. 2012. A Combination of Heat Treatment and Chitosan Coating Delays Ripening and Reduces Decay in 'Gala' Apple Fruit. *J. Food Quality*, **35**: 83-92.
- 36. Singh, S. P., Singha, Z. and Swinny, E. E. 2009. Postharvest Nitric Oxide Fumigation Delays Fruit Ripening and Alleviates Chilling Injury during Cold Storage of Japanese Plums (*Prunus salicina Lindell*). *Postharv. Biol. Tec.*, 53: 101-108.
- 37. Srinivasa, P. C., Baskaran, R., Ramesh, M. N., Prashanth K. V. and Tharanathan, R. 2002. Storage Studies of Mango Packed using Biodegradable Chitosan Film. *Eur. Food Res. Technol.*, **215**: 504-508.
- 38. Sun, D., Liang, G., Xie, J., Lei, X. and Mo, Y. 2010. İmproved Preserved Effects of Litchi by Combining Chitosan Coating with Ascorbic Acid Treatment during Postharvest Storage. *African J. Biotec.*, **9(22)**: 3272-3279.
- 39. Turhan, K. N. 2009. Is Edible Coating Alternative to MAP for Fresh and Minimally Processed Fruits. *In 10th International Controlled and Modified Atmosphere Research Conference*, April 4-7, 2009. Antalya, Turkey, PP. 80-85.
- 40. Zhao, Z., Gu, Y., Kun, M. and Li, X. 2009. Effect of Chitosan Coating on the Antioxidant Enzymes and Quality of 'Dashi Early Ripening' Plums. In 3rd International Conference on Bioinformatics and Biomedical Engineering, June 11-13, 2009, China, PP. 1-4.
- 41. Zhang, H., Li, R. and Liu, W. 2011. Effects of Chitin and Its Derivative Chitosan on Postharvest Decay of Fruits: A Review. *Int. J. Mol. Sci.* **12(2)**: 917-934.



کاربرد کیتوزان (Chitosan) و برودت بعد از برداشت روی میزان تنفس و حفظ کاربرد کیفیت در میوهٔ آلو تاثیر می گذارد

اي. بال

چكىدە

استفاده از پوشش (مادهٔ قابل خوردن) در میوه و سبزیجات فاسد شدنی و در جهت افزایش عمر انبارمانی آنها قابل تصور و امید بخش است. دو رقم (cultivar) آلو به نامهای استانلی (Stanley) و جایانت (Giant) پس از پوشش داده شدن با کیتوزان (Chitosan) یک درصد، در برودت $^{\circ}$ ۱- و رطوبت نسبی $^{\circ}$ $^{\circ}$ $^{\circ}$ $^{\circ}$ به مدت چهل روز نگهداری شدند. تغییرات بوجود آمده در خصوصیات میوه شامل کاهش وزن، میزان تنفس، سفتی میوه، محتوای مواد جامد محلول (Soluble Solid content)، اسید ته قابل تیتراسیون، $^{\circ}$ $^{\circ}$ به مقدار اسید اسکربیک و روند زوالپذیری میوه به طور متناوب مورد بررسی قرار گرفتند. نتایج حاکی از آن بود که پوشش کیتوزان در کم کردن پدیدهٔ "کاهش وزن" و محراب شدن میوه برای دو رقم میوه یکسان بود منتها میزان کاهش وزن و خراب شدن در رقم جایانت خراب شدن میوه برای دو رقم میوه یکسان بود منتها میزان کاهش وزن و خراب شدن در رقم جایانت کیتوزان) کمتر شد، چون پوشش باعث پایین آمدن میزان تنفس در میوه شد. اما در عین حال میزان کیتوزان مواد جامد و اسید قابل تیتراسیون، $^{\circ}$ $^$