Some Responses of Inoculated Persian Clover with *Rhizobium* to SO₂ Pollution

M. Askari¹*, L. Bayat², and F. Amini¹

ABSTRACT

Sulfur dioxide (SO₂) is one of the most common and harmful air pollutants. High concentrations of SO₂ can cause stress and limit growth in plants. Some of the plants can resist stress by bacterial symbiosis such as Rhizobium symbiosis. Rhizobium is a beneficial bacterium that enhances plant growth and yield. To study the effects of SO₂ pollution on growth indexes, protein, proline and sulfur contents, 31 days old plants of Trifolium resupinatum (Persian clover), inoculated with native and standard Rhizobium were exposed to the different concentrations of SO_2 (0 as control, 0.5, 1, 1.5 and 2 ppm) for 5 consecutive days. Results showed that inoculation increased leaf area, leaf number, shoot height, root length, shoot fresh and dry weight and protein content of Persian clover but didn't show any significant effect on proline and sulfur contents. Different concentrations of SO₂ had a significant effect on leaf number, shoot height, root length, shoot fresh and dry weight, protein, proline and sulfur contents but didn't have effects on leaf area. 0.5 ppm concentration of SO_2 increased growth indexes and protein content. Proline and sulfur contents didn't change in 0.5 ppm. Increasing SO₂ decreased growth indexes and protein, and increased proline and sulfur contents. Interaction between Rhizobium inoculation and SO₂ treatment improved the stress effects of high concentrations of SO₂ on growth indexes, protein, proline and sulfur contents. It was therefore concluded that Rhizobium can increase tolerance and resistance of this plant to the abiotic stresses such as SO₂ pollution.

Keywords: Air pollution, Persian clover, Protein, Rhizobium, Sulfur.

INTRODUCTION

Sulfur appears in the life cycle of most plants. Most sulfur emitted to the atmosphere originates in the form of hydrogen sulfide from the decay of organic matter. These emissions slowly oxidize to Sulfur dioxide (SO₂) (Kitto and Stultz, 2005). Sulfur dioxide is one of the major air pollutants in industrialized areas (Anjali *et al.*, 2012). Under atmospheric conditions. SO₂ is a reactive, acid gas that can be rapidly assimilated back to the environment. However, the combustion of fossil fuels, in which large quantities of SO₂ are emitted to relatively small portions of the atmosphere, can stress the ecosystem in the path of these emissions (Swain and Padhi, 2013). Sulfur dioxide annual worldwide emissions are approximately 160 million tons, nearly half of which are from industrial sources. The two principal industrial sources are fossil fuel combustion and metallurgical ore refining (Kitto and Stultz, 2005).

Tolerance of plants to SO_2 is related to its capacity to defend from the toxicity of active oxygen (Ceron-Breton *et al.*, 2012). At low concentrations, SO_2 can be considered as a nutrient since sulfur is an essential macronutrient for plants. In general, plant exposure to SO_2 results in an increase in the sulfate content and a slight increase in the thiol

¹ Department of Biology, Faculty of Science, Arak University, Arak 38156-8-8349, Islamic Republic of Iran.

² Department of Biology, Faculty of Science, Arak University, Arak, Islamic Republic of Iran.

^{*} Corresponding author; e-mail: m-askary@araku.ac.ir

content (mainly glutathione) of the shoot, since part of the SO₂ can be assimilated into organic sulfur compounds via sulfite. In most plants the predominant proportion of the organic sulfur is present in the protein fraction as cysteine and methionine residues (De Kok and Tausz, 2001). Sulfur is a structural component of amino acids such as methionine and cysteine. Methionine is the initiating amino acid in the synthesis of virtually all proteins. Cysteine, by virtue of its ability to form disulfide bonds, plays a crucial role in protein structure and in protein-folding pathways (Brosnan and Brosnan, 2006; Li and Yi, 2012). At high doses, SO_2 behaves as a toxic. This pollutant is deposited on the cuticle as dry deposition Or to spread toward the inside of the leaves through the stomas. The rate of foliar uptake depends on the stomatal and the leaf interior (mesophyll) conductance toward SO₂ gas and its atmospheric concentration. There is a linear relationship between the SO_2 and the uptake of atmospheric concentration. Stomatal conductance is generally the limiting factor for uptake of SO₂ by the foliage, whereas the mesophyll conductance toward SO_2 is very high since the gas is highly soluble in the water of the mesophyll cells (Barker and Pilbeam, 2006). Inside the leaves, SO_2 entries in contact with water to be converted in bisulfite or/and sulfite. These radicals destroy chlorophyll, cause lipids peroxidation and damages in the chloroplast, causing affections in the photosynthetic activity (Ceron-Breton et al., 2012).

Plants, such as legumes can reduce this stress through symbiosis with Plant Growth Promoting Rhizobacteria (PGPR). Plant growth promoting rhizobacteria are a group of bacteria that enhance plant growth and yield via various plant growth promoting substances (Singh, 2013). Plant growth promoting rhizobacteria include bacteria residing in roots useful for plants in some conditions. *Rhizobium* is one of these bacteria. It is not obvious, which mechanism helps develop the growth of the plants by Rhizosphere bacteria in stress conditions, but some of the most important mechanisms have the ability to

produce plant hormones, nitrogen fixing, plant confronting some pathogens by sidrophore production and antifungal compounds synthesis. Sidrophore production, phosphate solubilisation and other nutrients and ACC deaminase enzyme production are effective in reducing destructive effects of produced ethylene under stress (Baniaghil et al., 2013). Legume plants were inoculated with rhizobial strains to enhance the nodulation and nitrogen fixation and finally to increase the growth, yield and resistance in stress conditions (such as SO₂ pollution) (Ahemad and khan, 2011).

Forage legumes have been important livestock feed for centuries as pasture, soilage and conserved forage. Because of the large number of species, their wide adaptation to soil and climatic conditions, and their general ability to reseed readily, *Trifolium* is one of the two most important legume genera in livestock agriculture. Persian clover (*Trifolium resupinatum* L.), one of the important species of genus *Trifolium* (Erdemli *et al.*, 2007) has a maximum growth in subtropical climates (Ates, 2011).

In the present study, effects of SO₂ pollution on growth parameters, proline and sulfur contents and protein production of inoculated *Trifolium resupinatum* with *Rhizobium* were evaluated.

MATERIALS AND METHODS

Bacterial Culture and Inoculant Preparation

Sample Persian clover plants were collected form Arak farm lands and native strain of *Rhizobium* was extracted from roots of these plants (Swift and Bignell, 2001). Standard strain of *Rhizobium* (*Rhizobium* meliloti PTCC 1684) was prepared in lyophilized form (freeze dried bacteria). The YMA (Yeast extract Mannitol Agar) medium was prepared without agar (Liquid YMA: Mannitol, 10 g Γ^{-1} ; K₂HPO₄, 0.5 g Γ^{-1} ; yeast extract, 1 g Γ^{-1} ; MgSO₄, 0.2 g Γ^{-1} ; NaCl,

0.1 g 1^{-1}) and standard strain of *Rhizobium* was activated in this medium. Optimum concentration of *Rhizobium* to stimulate clover growth is about 10^5 to 10^6 cells mL⁻¹ (Caetano-Anolles *et al.*, 1988), so *Rhizobium* was prepared in this concentration.

Seed Preparation and Inoculation

The seeds of Persian clover (Trifolium resupinatum L. cv. Alashtar Lorestan) were prepared from Arak Agriculture Research Center. After sterilization of seeds (Wang and Oyaizu, 2009), they were inoculated with native and standard inoculums under vacuum and ambient temperature for 2 hours. After germination of clover seeds, they were transferred to plastic pots containing 2 L of Half-Hoagland solution (without nitrogen) (Millner and Kitt, 1992). N-free nutrient solution can encourage plants for the establishment symbiosis with Rhizobium. Pots were oxygenated by the air compressor. Each pot was considered as a treatment. Each treatment included three replicates. Clover plants were maintained under 12 hours photoperiod, at 25°C during day and 20°C during night provided with fluorescent lamps at Arak University greenhouse. The nutrient solution changed every five days (Bashan et al., 1989).

SO₂ Treatment

 SO_2 gas was prepared from Shazand Petrochemical Co. and was injected in different concentrations 0 (as control), 0.5, 1, 1.5 and 2 ppm into 31 days old plants. Gas injection was performed by syringe for 5 days and 2 hours daily to closed plastic containers (Agrawal *et al.*, 1985).

Measurement of Growth Parameters

Every 9 days, growth parameters including shoot height, root length, leaf area and leaf number were measured. Leaf area

was measured with a grid paper by counting grid. After the final harvest of 41 days old plants, shoot fresh weight (including stems and leaves) were measured. Dry weight of shoot was obtained by drying samples in an oven for 24 hours at 75°C until reaching a constant weight.

Proline and Protein Determination

Proline colorimetric determination was performed according to Bates *et al.* (1973) based on proline's reaction with ninhydrin. Protein content was measured using the method of Bradford (1976). Bovine serum albumin was used as a standard.

Sulfur Determination

Total sulfur content was analyzed by the gravimetric method (Chapman and Pratt, 1973): A known fresh weight (about 0.5 g) of leaves was pulverized and digested with 1:1 HCl. The mineralized and diluted solution was treated with Mg(NO₃)₂ to oxidize sulfur to sulfate quantitatively. By addition of BaCl₂ the corresponding barium sulfate was obtained, which was determined by gravimetric analysis and total sulfur was calculated from that.

Statistical Analysis

All data were analyzed by variance analysis using SPSS 16. Experiments were tested using a completely randomized design in factorial form in three replicates. The data was represented as the means \pm SE.

RESULTS

Effects of Bacterial Inoculation and SO₂ Pollution on Growth Parameters

The results of analysis of variance showed that the effect of *Rhizobium*

inoculation on leaf area, leaf number, shoot height, root length (Table 1), and shoot fresh and dry weight (Table 2) of clover plants in developmental periods of 9, 18 and 27 days (before gas treatment), 36 and 41 days (after gas treatment) (Table 2) were statistically significant.

Leaf area, leaf number, shoot height, root length and shoot fresh and dry weight of inoculated plants with *Rhizobium* increased significantly compared to noninoculated plants. For example leaf area, leaf number, shoot height, root length and shoot fresh and dry weight in inoculated 41 days old plants with native *Rhizobium* increased by 68.6, 35.5, 25, 28, 75.32 and 79.10% respectively (Table 3). Effects of different concentrations of SO₂ on leaf number, shoot height, root length (Table 1) and shoot fresh and dry weight (Table 2) in 41 days old plants was statistically significant but did not show a significant effect on leaf area. Shoot height, root length and shoot fresh and dry weight of 41 days old plants showed a significant increase 0.5 in ppm concentration of SO₂ but decreased significantly in high concentrations compared to control plants. Leaf number of 41 days old plants increased significantly with 0.5 ppm of SO₂, but was not different with higher concentrations of SO_2 (Table 4).

Interaction between bacterial inoculation and SO_2 on shoot height, root length and shoot fresh and dry weight was statistically significant but didn't show a significant effect on leaf area and leaf number (Tables 1 and 2). 30.6% and 23.2% reduction in shoot height and root length of non-inoculated plants was changed to 1% increase in inoculation with native and

Table 1. Analysis of variance effects of bacterial inoculation and SO_2 gas on leaf area, leaf number, shoot height and root length of clover plants in developmental periods of 9, 18 and 27 days (before gas treatment), 36 and 41 days (after gas treatment).

Treatment					
	Age (Day)	Leaf area	Leaf number	Shoot height	Root length
Bacterial Inoculation	9	19.05*	24*	119**	30.18**
	18	37.84**	30.33**	82.41**	51.7*
	27	136.4**	30.33**	104.8**	97.08**
	36	163.36**	232.75**	398.1**	222.6**
	41	152.74**	110.38**	239.7**	277.3**
SO ₂ gas	36	1.22 ^{ns}	8**	277.9**	142.1**
	41	1.1^{ns}	5.24*	266.7**	193.4**
Interaction between	36	2.04 ^{ns}	1.18 ^{ns}	10.6**	8.09**
inoculation and SO ₂	41	1.51 ^{ns}	0.88 ^{ns}	6.09**	9.28**

*= $P \le 0.05$; **= $P \le 0.01$, ns= Not significant.

Table 2. Analysis of variance effects of bacterial inoculation and SO_2 gas on fresh shoot weight, dry shoot weight, protein, proline and sulfur of 41 days old clover plants.

Treatment			Index	K		
	Fresh	shoot	Dry shoot	Protein	Proline	Sulfur
	weight		weight			
Bacterial	131.6	67**	140.9**	24.18**	37.42 ^{ns}	0.979^{ns}
Inoculation						
SO ₂ gas	304.1	19**	277.6**	55.86**	636.42**	311.74**
Interaction between inoculation and SO ₂	15.4	7**	17.22**	2.02*	7.62**	8.55**

*= $P \le 0.05$; **= $P \le 0.01$, ns= Not significant.

Index		Inoculation			
	Age No-		Inoculation with	Inoculation with standard	
	(Day)	inoculation	native Rhizobium	Rhizobium	
Leaf area (cm ²)	9	$1.30^{\circ}\pm0.6$	$2.50^{a}\pm0.1$	$2.03^{b}\pm0.1$	
	18	$5.72^{\circ}\pm0.2$	$9.80^{a}\pm0.2$	$7.40^{b}\pm0.5$	
	27	$19.71^{\circ}\pm0.2$	29.35 ^a ±0.07	27.41 ^b ±0.7	
	36	$24.30^{\circ}\pm0.7$	$34.20^{a}\pm0.3$	$30.71^{b} \pm 0.2$	
	41	$28.20^{\circ}\pm0.8$	$38.22^{a}\pm0.3$	34.91 ^b ±0.2	
Leaf number	9	$0.67^{\circ}\pm0.3$	1.33 ^a ±0.3	$0.99^{b} \pm 0.1$	
	18	$1.67^{\circ}\pm0.3$	$3.32^{a}\pm0.3$	$2.32^{b} \pm 0.3$	
	27	$3.71^{\circ}\pm0.3$	$7.33^{a}\pm0.3$	$5.30^{b} \pm 0.3$	
	36	$5.71^{\circ}\pm0.1$	$9.80^{a}\pm0.2$	$7.90^{b} \pm 0.2$	
	41	$7.00^{\circ}\pm0.3$	$11.80^{a}\pm0.2$	$10.33^{b}\pm0.3$	
Shoot height (cm)	9	$6.11^{\circ}\pm0.2$	8.91 ^a ±0.1	$7.20^{b} \pm 0.1$	
	18	$7.93^{\circ}\pm0.2$	$11.40^{a}\pm0.1$	$10.03^{b} \pm 0.2$	
	27	$10.20^{\circ}\pm0.1$	13.31 ^a ±0.1	$11.70^{b} \pm 0.2$	
	36	$13.61^{\circ}\pm0.4$	$11.04^{a}\pm0.8$	$16.32^{b}\pm0.6$	
	41	16.11 ^c ±0.6	$20.10^{a}\pm0.8$	$18.31^{b}\pm0.7$	
Root length (cm)	9	$7.90^{\circ}\pm0.4$	$10.82^{a}\pm0.1$	9.33 ^b ±0.2	
	18	$10.22^{\circ}\pm0.3$	$13.22^{a}\pm0.2$	$11.71^{b} \pm 0.2$	
	27	$12.60^{\circ} \pm 0.1$	$15.37^{a}\pm0.1$	$13.72^{b}\pm0.1$	
	36	$15.50^{\circ} \pm 0.4$	$20.40^{a}\pm0.8$	$18.20^{b} \pm 0.6$	
	41	$17.40^{\circ} \pm 0.5$	$22.30^{a}\pm0.8$	$20.40^{b}\pm0.7$	
Fresh shoot weight (g)	41	$0.77^{\circ} \pm 0.09$	$1.35^{a}\pm0.2$	$1.11^{b} \pm 0.6$	
Dry shoot weight (g)	41	$0.067^{\circ}\pm0.01$	$0.12^{a}\pm0.02$	$0.10^{b} \pm 0.02$	
Protein (mg g ⁻¹ FW)	41	$4.92^{\circ} \pm 0.5$	$6.74^{a} \pm 0.4$	$5.53^{b} \pm 0.4$	

Table 3. Effects of bacterial inoculation on growth parameters and protein content in developmental periods of 9, 18 and 27 days (before gas treatment) and 36 and 41 days (after gas treatment). Similar letters indicate not significantly different according to Duncan's test.

Table 4. Effects of SO_2 pollution on leaf number, shoot height, root length, shoot fresh and dry weights of 41 days old plants. Similar letters indicate not significantly different according to Duncan's test.

	Different concentrations of SO ₂ (ppm)					
Index	0	0.5	1	1.5	2	
Leaf number	$9.42^{b}\pm0.6$	$10.54^{a}\pm0.8$	$9.45^{b}\pm0.3$	$9.00^{b} \pm 0.8$	$9.21^{b}\pm0.7$	
Shoot height (cm)	$19.77^{b} \pm 0.5$	$21.82^{a}\pm0.9$	$18.25^{\circ} \pm 0.4$	$16.33^{d} \pm 0.5$	$14.81^{e} \pm 0.6$	
Root length (cm)	$21.62^{b}\pm0.7$	$23.70^{a} \pm 1.1$	$19.61^{\circ} \pm 0.6$	$18.31^{d} \pm 0.5$	$16.90^{e} \pm 0.6$	
Fresh shoot weight (g)	$1.60^{b}\pm0.2$	$1.81^{a}\pm0.1$	$0.85^{\circ}\pm0.07$	$0.65^{d} \pm 0.04$	$0.51^{e}\pm0.03$	
Dry shoot weight (g)	$0.14^{b}\pm0.02$	$0.15^{a}\pm0.01$	$0.08^{\circ}\pm0.01$	$0.06^{d} \pm 0.03$	$0.05^{e}\pm0.002$	

standard *Rhizobium* (Table 5). Similar results were observed in 36 days old plants

Effects of Bacterial Inoculation and SO₂ Pollution on Protein Content

In this study, inoculation had a significant effect on protein content (Table 2) and caused increase in the total protein content. The highest levels of protein content were observed in inoculation plants with native *Rhizobium* (36.99% increase) compared to non-inoculated plants. In inoculation with standard *Rhizobium*, protein content increased by 12.93% compared to non-inoculated plants (Table 3). Protein content changed significantly with different concentrations of SO_2 (Table

Inoculation	SO_2						
	(ppm)	Shoot height	Root length	Shoot fresh	Shoot dry		
		(cm)	(cm)	weight (g)	weight (g)		
No-inoculation	0	$18.3^{d}\pm0.1$	$19.4^{de} \pm 0.3$	$0.9^{e} \pm 0.05$	$0.08^{d} \pm 0.004$		
	0.5	$18.4^{d}\pm0.3$	$19.1^{de} \pm 0.4$	$1.36^{\circ}\pm0.2$	$0.1^{\circ}\pm0.02$		
	1	$16.7^{e}\pm0.4$	$17.4^{f}\pm0.3$	$0.65^{fg} \pm 0.07$	$0.06^{\text{ef}} \pm 0.007$		
	1.5	$14.5^{f}\pm0.1$	$16.3^{g}\pm0.1$	$0.5^{gh}\pm 0.01$	$0.05^{fg} \pm 0.002$		
	2	$12.7^{g}\pm0.40$	$14.9^{h}\pm0.2$	$0.4^{h}\pm 0.08$	$0.04^{g}\pm 0.001$		
Inoculation	0	21.6 ^b ±0.3	24 ^b ±0.3	$1.5^{b}\pm0.2$	$0.12^{b}\pm0.02$		
with native	0.5	24.7 ^a ±0.6	27.3 ^a ±0.7	$1.71^{a}\pm0.1$	$0.14^{a}\pm0.01$		
Rhizobium	1	$19.8^{\circ}\pm0.2$	$21.7^{\circ}\pm0.3$	$1.1^{d} \pm 0.2$	$0.1^{\circ}\pm0.01$		
	1.5	$19.1^{d} \pm 0.3$	$20.1^{d}\pm 0.3$	$0.8^{ef} \pm 0.05$	$0.07^{de} \pm 0.005$		
	2	$18.5^{e}\pm0.2$	$19.7^{e}\pm0.3$	$0.6^{g}\pm 0.02$	$0.05^{fg} \pm 0.008$		
Inoculation	0	$19.3^{\circ}\pm0.2$	$21.4^{\circ}\pm0.2$	$1.4^{b}\pm0.09$	$0.12^{b} \pm 0.009$		
with standard	0.5	$22.4^{b}\pm0.4$	$24.5^{b}\pm0.6$	$1.4^{b}\pm0.06$	$0.12^{b}\pm0.02$		
Rhizobium	1	19. $2^{d} \pm 0.2$	19.9 ^c ±0.6	$0.8^{f} \pm 0.03$	$0.07^{de} \pm 0.002$		
	1.5	$18.8^{e}\pm0.1$	$19.7^{d} \pm 0.2$	$0.6^{g}\pm 0.02$	$0.05^{f} \pm 0.002$		
	2	$18.4^{f} \pm 0.1$	$19.6^{f} \pm 0.2$	$0.5^{gh} \pm 0.01$	$0.04^{fg} \pm 0.001$		

Table 5. Effects of interaction between *Rhizobium* inoculation and SO_2 on shoot height, root length, shoot fresh and dry weight of in 41 days old plants. Similar words indicate not significantly different according to Duncan's test.

2). It showed a significant increase in 0.5 ppm concentration of SO_2 but decreased significantly in high concentrations of SO_2 compared to control plants (Figure 1-a). Interaction between bacterial inoculation and SO_2 on total protein content was statistically significant (Table 2). The highest level of protein content was obtained from inoculated plants with native *Rhizobium* under 0.5 ppm of SO_2 . The lowest level of protein content was

obtained from non-inoculated plants exposed to 2 ppm of SO_2 (Figure 1-b).

Effects of Bacterial Inoculation and SO₂ Pollution on Proline Content

The results showed that *Rhizobium* inoculation had no significant effect on free proline content but proline content changed with SO_2 stress (Table 2). Free

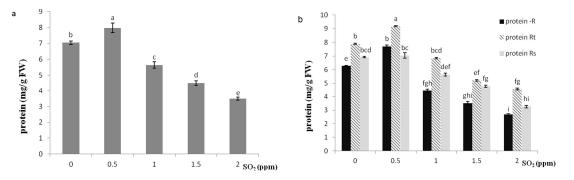
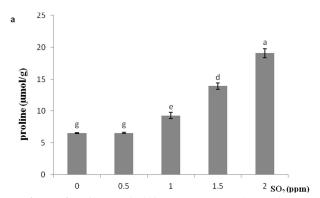


Figure 1. Effects of different concentrations of SO_2 (a) and interaction between different SO_2 and bacterial inoculation [without inoculation (–R); inoculation with native (Rt), and standard *Rhizobium* (Rs)] (b) on total protein content of 41 days old Persian clover. Means followed by different letters are significantly different as determined by Duncan's test.

proline content indicated no significant change in 0 and 0.5 ppm of SO_2 . Increasing SO₂ stress caused an increase in proline content. The largest increase in proline content compared to control plants was observed in plants exposed to 2 ppm. The increase in proline content in 1, 1.5 and 2 ppm was 1.42, 2.14 and 2.93-fold compared to controls respectively (Figure 2-a). Interaction between bacterial inoculation and SO₂ on free proline content was statistically significant (Table 2). The highest level of proline content was obtained from non-inoculated plants exposed to 2 ppm of SO₂ (Figure 2-b).

Effects of Bacterial Inoculation and SO₂ Pollution on Sulfur Content

The results showed that *Rhizobium* inoculation had no significant effect on total sulfur content (Table 2). Effects of SO₂ on total sulfur content of Persian clover were statistically significant (Table 2). Sulfur content indicated no significant change in 0 and 0.5 ppm of SO₂. Sulfur content increased with increasing SO₂ concentrations (Figure 3a). Interaction between bacterial inoculation and SO₂ on total sulfur content was statistically significant (Table 2). The highest level of sulfur content was obtained from noninoculated plants exposed to 2 ppm of SO₂ (Figure 3-b).



25 proline -R N proline Rt proline Rs 20 proline -R N proline Rt proline Rt proline Rs 20 proline -R N proline Rt proline Rt proline Rs 20 proline -R N proline Rt proline Rt proline Rt proline Rt proline Rs 20 proline -R N proline Rt prolin

Figure 2. Effects of different concentrations of SO_2 (a) and interaction between SO_2 and bacterial inoculation [without inoculation –R; inoculation with native (Rt), and standard *Rhizobium* (Rs)] (b) on free proline content of 41 days old Persian clover. Means followed by different letters are significantly different as determined by Duncan's test.

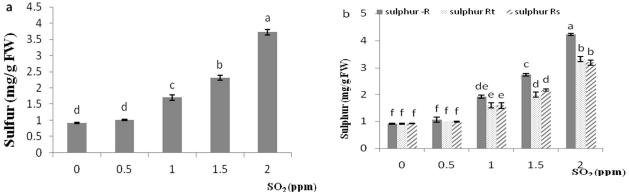


Figure 3. Effects of different concentrations of SO_2 (a) and interaction between SO_2 and bacterial inoculation [without inoculation –R; inoculation with native (Rt), and standard *Rhizobium* (Rs)] (b) on total sulfur content of 41 days old Persian clover. Means followed by different letters are significantly different as determined by Duncan's test.

DISCUSSION

Plant growth promotion by rhizobacteria can occur directly and indirectly. There are several ways by which plant growth promoting bacteria can affect plant growth directly, e.g. by fixation of atmospheric nitrogen, solubilization of minerals such as phosphorus, production of siderophores that solubilize and sequester iron, or production of plant growth regulators that enhance plant growth at various stages of development. Indirect growth promotion occurs when PGPR promotes plant growth by improving growth restricting conditions. This can happen directly by producing antagonistic substances, or indirectly by inducing resistance to pathogens (Timmusk, 2003). Nitrogen is a major component of the chlorophyll, amino acids, energy-transfer compounds, and it is a significant component of nucleic acids such as DNA. In symbiosis between plant and bacteria, rhizobial bacteria are able to reduce atmospheric N₂ into ammonia by the nitrogenase enzyme. The ammonia as the NH4+ ion is assimilated into glutamate and transported predominantly as the amino acids asparagine and glutamine by amideexporters, or as the ureidesallantoin and allantoic acid via the ureide-expor, and exchanged for photosynthates from the host plants (Saliou-Sarr et al., 2015). If the absorbable form of nitrogen (nitrate) for plants is available for roots (for example by Hoagland nutrient solution), the plant has no need to establish a symbiosis with rhizobia. Therefore symbiosis should be encouraged with Rhizobium and the effect of Rhizobium on plants should be observed, also N2 should be removed of nutrient solution.

In this study, leaf area, leaf number, shoot height, root length, shoot fresh and dry weight and total protein content of Persian clover increased significantly in inoculation with *Rhizobium*. All these indexes showed a greater increase in inoculation with native *Rhizobium* compared with standard *Rhizobium*. Inoculation alfalfa with Rhizobium resulted in significant increase in shoot dry weight, total dry weight and leaf area of plants compared to control plants (Askari and Hosseinkhani, 2012). Keneni et al. (2010)studied the characterization of acid and salt tolerant rhizobial strains isolated from faba bean. In this study, the native *rhizobial* strains isolated from the plants of Northern Ethiopia tolerated a higher salt concentration (5% NaCl) than the exotic *rhizobial* strains. Both native and exotic strains failed to grow at pH 4 and 4.5 levels in the laboratory conditions. In the soil adjusted to pH 4-7, all the native rhizobial strains persisted while those of the exotic strains failed to survive at pHs below 5.5. They reported that native rhizobial strains have been found to be superior to the exotic strains in stimulating growth, dry matter yield, nodulation and nodule wet weight of faba bean.

Increase of protein content following *Rhizobium* inoculation was observed in *Cicer arietinum* (Aslam *et al.*, 2010). In this study, proline and sulfur contents didn't change with *Rhizobium* inoculation. Proline accumulates in many plant species in response to environmental stress (Szabados and Savoure', 2009). So *Rhizobium* inoculation did not cause stress conditions for the plant, so the plant is normal and changes do not occur in the proline content.

Damage to plants is an important consequence of atmospheric SO₂. The phytotoxicity of SO₂ depends on its concentration and on the duration of exposure and is influenced by sulfur status in plants. A low dose of sulfur can even be useful to plants since sulfur is important for plants and can help to alleviate other nutrient deficiencies in plants, such as that of Fe. Sulfur is also a structural component of proteins, vitamins and amino acids, chlorophyll. Sulfur enhances the development of nodules and nitrogen fixation, and also affects carbohydrate metabolism. However, high doses can be harmful (Muneer et al., 2014). Gaseous pollutants, particularly SO₂, enter plants

through the stomata by the process of photosynthesis and respiration. SO₂ reacts with water on the cell walls inside leaves; by transfer and assimilation, the resulting sulfate, react with other compounds and are transported to various parts of plants. If plants are exposed to air pollutants for a long time or the pollutant concentrations exceed a critical threshold, plants may be injured. Plant injury is usually cumulative in nature, reducing growth and yield and accelerating senescence (Zhang et al., 2013). In this study, shoot fresh and dry weight, shoot height and root length of Persian clover increased in 0.5 ppm of SO₂ but decreased in 1, 1.5 and 2 ppm. SO₂ can cause positive effects on physiological and growth characteristics of plants at very low concentrations, especially in sulfur-deficient soils. Mostly, however, increased uptake of SO₂ causes toxicity and reduced growth and productivity (Swanepoel et al., 2007). Shoot fresh and dry weight, shoot height and root length of Calendula officinalis decreased under 1, 1.5 and 2 ppm concentrations of SO_2 (Wali et al., 2007). In this study, leaf number increased in 0.5 ppm of SO₂ but indicated no significant change in higher concentrations of SO₂. The number of leaves on a plant is relatively responsive to changes in the external environment. It may increase in response to SO_2 to counteract a reduced photosynthetic efficiency (Murray, 1985). Leaf number of Calendula officinalis increased in 0.5 ppm of SO₂ but decreased in 1 and 2 ppm of SO₂ (Wali et al., 2007). Nayak et al. (2015) studied the effect of air pollution (including SO₂) on five different plant species i.e., Tectona grandis, Saroca Terminalia catapa, Sizygium asoca. cumini and Cassia fistula. They reported that the growth indexes such as plant height, diameter, number of leaves per plants and leaf area of all studied species

decreased significantly under air pollution.

In this study, free proline content indicated no significant change in 0 and 0.5 ppm but increased in 1, 1.5 and 2 ppm concentrations of SO₂. In many plants, free proline accumulates in response to the imposition of a wide range of biotic and abiotic stresses. As a compatible molecule in cell, proline possesses the ability to mediate osmotic adjustment, stabilize subcellular structures and scavenge free radicals. Besides, proline accumulation may reduce stress-induced cellular acidification or prime oxidative respiration to provide energy for recovery (Tan et al., 2008). Proline content increased in Populus Robusta exposed to SO₂ pollution (Karolewski, 1989).

In this study, protein content showed a significant increase in 0.5 ppm concentration of SO₂ but decreased significantly in high concentrations of SO_2 (1, 1.5 and 2 ppm). Stimulation of sulfur-containing amino acids synthesis by SO₂ causes increase in protein content in low concentrations of SO₂ (Sardi, 1981). Such a reduction in the protein content of SO₂-treated leaves might have resulted from decreased photosynthesis or inhibition of protein synthesis, or enhanced protein degradation (Singh et al., 1985). Sardi (1981) reported that exposure to 150 µg m-3 of SO₂ increased the protein content of both soybean and pea by stimulation of the synthesis of amino acids containing sulfur, but exposure to 500 or 1,000 µg m-3 of SO₂ inhibitory effects had on protein Ibrahim and Almohisen synthesis. (2014) investigated the effect of air pollution (SO₂, NO₂ and O₃) on four legume species (Pisum sativum, Vicia faba, Glycine max and Vigna sinensis). The results demonstrated that free amino acids and proline contents gradually increased and total protein content declined in the plant's leaves as pollutants increased.

In this study, total sulfur content indicated no significant change in 0 and 0.5 ppm concentrations of SO_2 but increased in higher concentrations. Sulfur is one of the essential elements plants require for growth and reproduction. Sulfur is essential for organic molecules synthesis, including amino acids such as cysteine and methionine, which are then incorporated (Rennenberg into proteins and Herschbach, 1996). Total sulfur content increased in Trifolium repens (Murray, 1985) and Vicia faba (Agrawal et al., 1985) under SO₂ treatment.

In this study, interaction between inoculation and SO₂ treatment showed significant effect on shoot height, root length, shoot fresh and dry weight, total protein, free proline and total sulfur content. Rhizobium can increase plant resistance to biotic and abiotic stress factors by production of the phytohormones, enzymes, nitric oxide, osmolytes, organic acids and al., antibiotics (Dimkpa et 2009). Inoculation Phaseolus vulgaris under osmotic stress with Rhizobium tropici and gallicum increased Rhizobium plant tolerance to the stress. The results showed better tolerance of Phaseolus vulgaris to osmotic stress when inoculated with the native R. gallicum (Sassi-aydi et al., 2012).

CONCLUSIONS

Stress resistance in plants has been related to better growth of plants. Low concentration of SO_2 (0.5 ppm) doesn't create stress conditions in Persian clover therefore proline content doesn't alter in this concentration. This concentration has a positive effect on growth indexes, protein and sulfur contents. In higher concentrations of SO_2 (1, 1.5 and 2 ppm), proline content increases but growth indexes, protein and sulfur contents decrease with increasing stress intensity. *Rhizobium* inoculation of Persian clover significantly reduced the negative effects of high concentrations of SO_2 on growth indexes, protein, sulfur and proline content.

REFERENCES

- Agrawal, M., Nandi, P. K. and Rao, D. N. 1985. Effects of Sulfur Dioxide Fumigation on Soil System and Growth Behaviour of *Vicia faba* Plants. *Plant Soil*, 86(1): 69-78.
- 2. Ahemad, M. and Khan, M. S. 2011. Functional Aspects of Plant Growth Promoting Rhizobacteria: Recent Advancements. *Insight Microbiol.* 1(3): 39-54.
- Anjali, Kumar, M., Singh, N. and Pal, K. 2012. Effect of Sulfur Dioxide on Plant Biochemicals. *IJPPR*, 3(2): 627-633.
- Askari, M. and Hosseinkhani, Sh. 2012. Inoculation Effects of Standard and Native *Rhizobium meliloti* on Growth of Alfalfa under the SO₂ Pollution. *JCT*, 3(3): 259-270.
- Aslam, M., Ahmad, H. K., Yatullah, H., Ayaz, M., Ahmad, E., Sagoo, A. G., Ullah, I., Hussain, A. and Manzoor, M. 2010. Nodulation, Grain Yield and Grain Protein Contents as Affected by *Rhizobium* Inoculation and Fertilizer Placement in Chickpea Cultivar bittle-98. *Sarhad J. Agric.*, 26(4): 467-474.
- 6. Ates, E. 2011. Influence of Some Hardseededness-breaking Treatments on Germination in Persian Clover (*Trifolium resupanatum* ssp. *typicum* Fiori Et Paol.) Seeds. *Rom. Agric. Res.*, **28**: 2067-5720.
- Baniaghil, N., Arzanesh, M. H., Ghorbanli, M. and Shahbazi, M. 2013. The Effect of Plant Growth Promoting Rhizobacteria on Growth Parameters, Antioxidant Enzymes and Microelements of Canola under Salt Stress. JAEBS, 3(1): 17-27.
- 8. Barker, A. V. and Pilbeam, D. J. 2006. Handbook of plant nutrition. 1th edition. *CRC press*. Boca Raton, pp. 632.
- Bashan, Y., Levanony, H. and Mitiku, G. 1989. Changes in Proton Efflux of Intact Wheat Roots Induced by *Azospirillum brasilense* Cd. *Can. J. Microbiol.*, **35**: 691-697.
- 10. Bates, L. S., Waldron, R. P. and Teare, I. D. 1973. Rapid Determination of Free Proline

for Water-stress Studied. *Plant Soil*, **39**: 205-207.

- Bradford, M. M. 1976. A Rapid and Sensitive Method for the Quantitation of Microgram Quantities of Protein Utilizing the Principle of Protein-dye Binding. *Anal. Biochem.*, 74: 248-254.
- Brosnan, J. T. and Brosnan, M. E.2006. The Sulfur-containing Amino Acids: An Overview. J. Nut., 136: 1636-1640.
- Caetano-Anolles, G., Wall, L. G., De-Micheli, A. T., Macchi, E. M., Bauer, W. D. and Favelukes, G. 1988. Role of Motility and Chemotaxis in Efficiency of Nodulation by *Rhizobium meliloti. Plant Physiol.*, 86: 1228-1235.
- 14. Ceron-Breton, J. G.; Ceron-Breton, R. M., Guerra-Santos, J. J., Aguilar-Ucan, C. A., Montalvo-Romero, C., Guevara-Carrio, E., Cordova-Quiroz, V., Martinez-Briceno, J. A., Custodio-Alvarez, J. E. and Carballo-Pat, C. G. 2012. Effects of Controlled Exposition Sulfur Dioxide to on Photosynthetic Pigments and Soluble Proteins Content in Three Mangrove Species. Latest Advances in Biology, Environment and Ecology, Proceedings of International Conference on the 1^{st} Sustainable Development, Sustainable Chemical Industry, Pollution, Hazards and Environment, G. Enescu" University, Iasi, Romania, PP. 26-31
- Chapman, H. D. and Pratt, P. F. 1973. Métodos De Análisis Para Suelos, Plantas y Aguas. 2th Edition. Trillas, Mexico, 195 PP.
- De Kok, L. J. and Tauzs, M. 2001. The role of Glutathione in Plant Reaction and Adaptation to Air Pollutants. In: *"Significance of Glutathione to Plant* Adaptation to the Environment", (Eds.): Grill, P., Tausz, M. and De Kok, L. J.. Kluwer Academic Publications, Dordrecht, PP. 185-201.
- 17. Dimkpa, C., Weinand, T. and Asch, F. 2009. Plant-rhizobacteria Interactions Alleviate Abiotic Stress Conditions. *Plant Cell Environ.*, **32**: 1682-1694.
- Erdemli, S., Colak, E. and Kendir, H. 2007. Determination of Some Plant and Agricultural Characteristics in Persian Clover (*Trifolium resupinatum* L.)._*Tarım Bilimleri Dergisi (J. Agr. Sci.)*, 13(3): 240-245.

- Ibrahim, A. and Almohisen, A. 2014. Response of Free Amino Acids in Four Legumes Plants to Air Pollution. J. Biol. Today World, 3(8): 169-173.
- Karolewski, P. 1989. Free Proline Content and Susceptibility of Poplar (*Populus*) Cuttings to the Action of SO₂, NaCI and PEG at Different Temperatures. *Environ. Pollut.*, 57: 307-315.
- 21. Keneni, A., Assefa, F., and Prabu, P. C. 2010. Characterization of Acid and Salt Tolerant Rhizobial Strains Isolated from Faba Bean Fields of Wollo, Northern Ethiopia. J. Agr. Sci. Tech., 12: 365-376.
- 22. *Kitto, J. B. and Stultz, S. C. 2005. Steam: Its Generation and Use.* 40th Edition, The Babcock and Wilcox Company, Barberton, USA, 1106 PP.
- 23. Li, L. and Yi, H. 2012. Effect of Sulfur Dioxide on ROS Production, Gene Expression and Antioxidant Enzyme Activity in Arabidopsis Plants. *Plant Physiol. Bioch.*, **58**: 46-53.
- Millner, P. D. and Kitt, D. G. 1992. The Beltsville Method of Soilless Production of Vesicular-arbuscular Mycorrhizal Fungi. *Mycorrhiza*, 2(1): 9-15.
- 25. Muneer, S., Kim, T. H., Choi, B. C., Lee, B. S. and Lee, J. H. 2014. Effect of CO, NOx and SO2 on ROS Production, Photosynthesis and Ascorbate–glutathione Pathway to Induce *Fragaria×annasa* as a Hyperaccumulator. *Redox Biol.*, **2**: 91-98.
- 26. Murray, F. 1985. Some Responses of Ladino Clover (*Trifolium repens* L. cv. Regal) to Low Concentrations of Sulfur Dioxide. *New Phytol.*, **100**: 57-62.
- Nayak, D., Patel, D. P., Thakare, H. S., Satashiya, K. and Shrivastava, P. K. 2015. Evaluation of Air Pollution Tolerance Index of Trees. *Res. Environ. Life Sci.*, 8(1): 7-10.
- Rennenberg, H. and Herschbach, C. 1996. Responses of Plants to Atmospheric Sulfur. In: "Plant Response to Air Pollution", (Eds.): Yunus, M. and Iqbal, M.. John Wiley and Sons Ltd., Chichester, England, PP. 285-293.
- 29. Saliou-Sarr, P., Fujimoto, S. and Yamakawa, T. 2015. Nodulation, nitrogen fixation and growth of rhizobia-inoculated cowpea (*Vigna unguiculata* L. Walp) in relation with external nitrogen and light intensity. *Int. J. Plant Biol. Res.*, **3(1)**: 1025- 1036.
- 30. Sardi, K. 1981. Changes in the Soluble Protein Content of Soybean (*Glycine max*

L.) and Pea (*Pisum sativum* L.) under Continuous SO_2 and Soot Pollution. *Environ. Pollut.*, **25**: 181-186.

- <u>Sassi-Aydi</u>, S., <u>Aydi</u>, S. and <u>Abdelly</u>, C. 2012. Inoculation with the Native *Rhizobium gallicum* 8a3 Improves Osmotic Stress Tolerance in Common Bean Drought-sensitive Cultivar. *Acta. Agr. Scand. BSP*, 62(2): 179-187.
- Singh, J. S. 2013. Plant Growth Promoting Rhizobacteria. *Resonance*, 18(3): 275-281.
- Singh, S. N., Yunus, M., Srivastava, K., Kulshreshtha, K. and Ahmad, J. 1985. Response of *Calendula officinalis* L. to Long-term Fumigation with SO₂. *Environ. Pollut.*, **39**: 17-25.
- Swain, S. C. and Padhi, S. K. 2013. Effect of Sulfur Dioxide on Growth, Chlorophyll and Sulfur Contents of Pomegranate. *Trop. Agric. Res. Exten.*, 16(1): 21-24.
- 35. Swanepoel, J. W., Kruger, G. H. J. and Heerden, P. D. R. 2007. Effects of Sulfur Dioxide on Photosynthesis in the Succulent Augeacapensis Thunb. *J. Arid Environ.s*, **70**: 208-221.
- 36. Swift, M. and Bignell, D. 2001. Standard Methods for Assessment of Soil Biodioversity and Land Use Practice. International Centre for Research in Agroforestry, Bogor, Indonesia 40 PP.

- Szabados, L. and Savoure, A. 2009. Proline: A Multifunctional Amino Acid. *Trend. Plant Sci.*, 15(2): 89-97.
- 38. Tan, J., Zhao, H., Hong, J., Han, Y., Li, H. and Zhao, W. 2008. Effects of Exogenous Nitric Oxide on Photosynthesis, Antioxidant Capacity and Proline Accumulation in Wheat Seedlings Subjected to Osmotic Stress. World J. Agric. Sci., 4(3): 307-313.
- 39. Timmusk, S. 2003. Mechanism of Action of the Plant Growth Promoting Bacterium *Paenibacillus polymyxa. Acta Universities Upsaliensis*, Uppsala, Sweden, 40 PP.
- Wali, B., Iqbal, M. and Mahmooduzzafar. 2007. Anatomical and Functional Responses of *Calendula officinalis* L. to SO₂ Stress as Observed at Different Stages of Plant Development. *Flora*, **202**: 268–280.
- 41. Wang, Y. X. and Oyaizu, H. 2009. Evaluation of the Phytoremediation Potential of Four Plant Species for Dibenzofuran-Contaminated Soil. *J. Hazard. Mater.*, **168**: 760-764.
- Zhang, X., Zhou, P., Zhang, W., Zhang, W. and Wang, Y. 2013. Selection of Landscape Tree Species of Tolerant to Sulfur Dioxide Pollution in Subtropical China. *J. Forest.*, 3(4): 104-108.

برخی از پاسخهای شبدر ایرانی تلقیحیافته با ریزوبیوم به آلودگی SO₂

م. عسکری، ل. بیات، و ف. امینی

چکیدہ

دی اکسید گو گرد یکی از آلاینده های مضر و معمول هوا است. غلظت های بالای SO₂ می تواند سبب ایجاد تنش و محدودیت رشد در گیاهان شود. بعضی از گیاهان با برقراری همزیستی با باکتری هایی مثل ریزوبیوم در برابر تنش مقاومت می کنند. ریزوبیوم یک باکتری مفید است که رشد و محصول گیاه را افزایش می دهد. برای مطالعه اثرات آلودگی SO₂ روی شاخص های رشدی و محتوای پروتئین، پرولین و گو گرد گیاه Trifolium resupinatum (شبدر ایرانی) تلقیحیافته با ریزوبیوم بومی و استاندارد، گیاهان ۳۱ روزه در معرض غلظت های مختلف SO₂ (۰ به عنوان شاهد، ۵/۰، ۱، ۱/۵ و ۲ppm) برای ۵ روز متوالی قرار گفتند. نتایج نشان داد که تلقیح باکتریایی، سطح و تعداد برگ، طول بخش هوایی، عمق ریشه، وزن تر و خشک بخش هوایی و محتوای پروتئین شبدر ایرانی را افزایش داد اما هیچ تاثیر معنیداری بر محتوای پرولین و گوگرد نشان نداد. غلظتهای مختلف SO2 اثر معنیداری را بر تعداد برگ، طول بخش هوایی، عمق ریشه، وزن تر و خشک بخش هوایی، محتوای پروتئین، پرولین و گوگرد داشت ولی بر سطح برگ اثری نداشت. غلظت MM ۸۰ یک SO2 شاخصهای رشد و محتوای پروتئین را افزایش داد. محتوای پرولین و گوگرد در غلظت MM ۸۰ یک SO2 شاخصهای رشد و محتوای پروتئین را کاهش و پرولین و گوگرد را افزایش داد. برهمکنش بین تلقیح باکتریایی و تیمار SO2 اثرات تنش غلظتهای بالای SO2 را بر شاخصهای رشد، پروتئین، پرولین و گوگرد بهبود بخشید. بنابراین ریزوبیوم میتواند تحمل و مقاومت این گیاه به تنشهای غیرزیستی مثل آلودگی SO2 را افزایش دهد.

JAST